

Trade Rationale

JUNE 2022

Trend Level Element

P

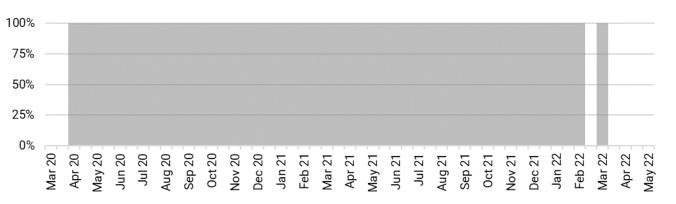
TRADE RATIONALE

Trend maintains a negative view of equities. The S&P 500 Index slumped in early May but rallied to finish slightly positive for the month. The equity markets would need to see a more sustainable rally from the current level to pass through the trendline and add risk. The Trend Element has the potential to remain defensive for several months if the volatility witnessed stays at the depressed levels observed since March 2022.

SIGNAL



HISTORICAL EXPOSURE



Tr

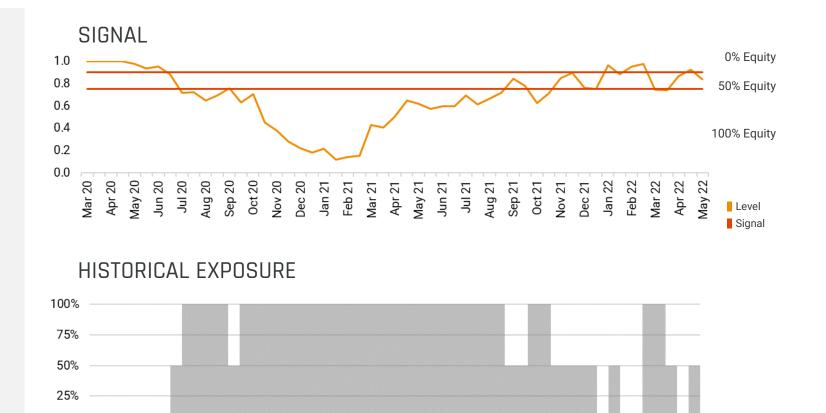
Source: Helios Quantitative Research, Bloomberg

Helios Quantitative Research LLC ("Helios") is associated with, and under the supervision of, Clear Creek Financial Management, LLC ("Clear Creek"), a Registered Investment Adviser. Advisory services are only offered to clients or prospective clients where Clear Creek, and its representatives are properly licensed or exempt from licensure. This document is solely for informational purposes. Past performance is no guarantee of future returns. Investing involves risk and possible loss of principal capital. No advice may be rendered by Clear Creek or its representatives unless a client service agreement is in place.

Volatility Level Element

TRADE RATIONALE

Volatility moved to a neutral equity view at the end of the month. It continues to struggle to find a consistent view of expected market volatility. As news cycles continue to pelt the market and the Fed provides narrative adjustments on its rate cycle projections, the markets have swiftly adapted to risk expectations. While not common, volatility has had its own volatile times, historically.



Aug 20 Sep 20 Oct 20 Nov 20 Jan 21 Feb 21 Jun 21 Jun 21 Jun 21 Jun 21 Sep 21 Sep 21 Sep 21 Nov 21 Nov 21

Feb 22

Apr 22 May 22

Mar 22

Jan 22

Vol Volatility

Source: Helios Quantitative Research, Bloomberg

Helios Quantitative Research LLC ("Helios") is associated with, and under the supervision of, Clear Creek Financial Management, LLC ("Clear Creek"), a Registered Investment Adviser. Advisory services are only offered to clients or prospective clients where Clear Creek, and its representatives are properly licensed or exempt from licensure. This document is solely for informational purposes. Past performance is no guarantee of future returns. Investing involves risk and possible loss of principal capital. No advice may be rendered by Clear Creek or its representatives and less a client service agreement is in place.

May 20 Jun 20

Jul 20

0%

Mar 20

Apr 20

Economic Level Element

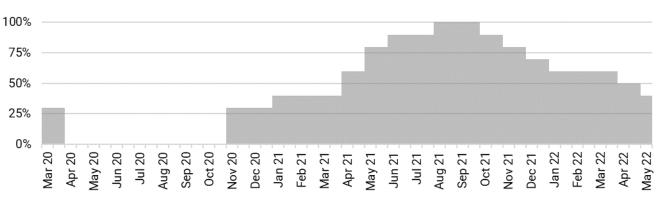
TRADE RATIONALE

The Economic view has slightly deteriorated and will move to slightly underweight equities. The economic score is now slightly below average and trending downwards. As with last month, the financial state of households remains strong, but optimism and sentiment are waning. Hopes are that we avoid a recession, and the Federal Reserve can provide a "soft landing". Our economic research sees the economy as slightly weaker than normal relative to the previous history.

SIGNAL



HISTORICAL EXPOSURE



Source: Helios Quantitative Research, Bloomberg

Eco

Helios Quantitative Research LLC ("Helios") is associated with, and under the supervision of, Clear Creek Financial Management, LLC ("Clear Creek"), a Registered Investment Adviser. Advisory services are only offered to clients or prospective clients where Clear Creek, and its representatives are properly licensed or exempt from licensure. This document is solely for informational purposes. Past performance is no guarantee of future returns. Investing involves risk and possible loss of principal capital. No advice may be rendered by Clear Creek or its representatives and less a client service agreement is in place.

Model Changes

Revo Turnkey

- Reduced Large Cap Growth, and Small Cap Blend exposure.
- Increased allocation to Large Cap Value and International Blend categories.

Revo Blend

- Reduced Large Cap Growth, and Small Cap Blend exposure. Eliminated exposure to Bank Loans.
- Increased allocation to Large Cap Value, International Blend, and Cash.

Source: Helios Quantitative Research, Bloomberg

Helios Quantitative Research LLC ("Helios") is associated with, and under the supervision of, Clear Creek Financial Management, LLC ("Clear Creek"), a Registered Investment Adviser. Advisory services are only offered to clients or prospective clients where Clear Creek, and its representatives are properly licensed or exempt from licensure. This document is solely for informational purposes. Past performance is no guarantee of future returns. Investing involves risk and possible loss of principal capital. No advice may be rendered by Clear Creek or its representatives unless a client service agreement is in place.



Definitions & Disclosures

METHODS, DEFINITIONS, AND MORE

Definitions & Disclosures

Investment Advisory Services offered through Revo Financial, LLC. Revo Financial, LLC is a state Registered Investment Advisor.

This commentary is produced by Helios Quantitative Research LLC ("Helios") and is for informational purposes only. Helios Quantitative Research LLC ("Helios") is associated with, and under the supervision of, Clear Creek Financial Management, LLC ("Clear Creek"), a Registered Investment Advisor. Helios provides research services to financial advisors who have executed a written agreement with Clear Creek or its representatives. The research, analysis, and views reflected in this commentary are subject to change at any time without notice.

Nothing in this commentary constitutes investment advice, performance data, or any recommendation of a particular security, portfolio of securities, or investment strategy as suitable for any specific person and is intended for use only by a third-party financial advisor, with other information, as an input in the development of investment advice for its own clients. Financial advisors are responsible for providing customized investment advice for each of their clients based on their unique risk tolerance and financial circumstances. Helios is not responsible for determining whether this commentary is applicable or suitable for financial advisor's clients or for providing customized recommendations for any of financial advisor's clients. Such financial advisors are responsible for making their own independent judgment as to how to use this information. Financial advisors must determine whether or not the securities are appropriate for their clients as Clear Creek and its representatives do not consider investor suitability when determining investment discretion over or place trade orders for any portfolios or accounts derived from this information. Any mention of a particular security and related performance data is not a recommendation to buy or sell that security. There is no guarantee that any security illustrated will be successful or achieve any particular level of results.

Any presentation of back-tested performance are hypothetical, were compiled after the end of the period advertised, and do not represent decisions made by Helios during the period described. Advisory services are only offered to clients or prospective clients where Clear Creek and its representatives are properly licensed or exempt from licensure.

Past performance is no guarantee of future returns. Investing involves risk and possible loss of principal capital.

Helios Adaptive Index, Helios Alpha Index, Helios Equity Index, Helios Dynamic Risk 5% Index, Helios Dynamic Risk 7% Index, Helios Dynamic Risk 10% Index, Helios Dynamic Risk 13% Index, Helios Dynamic Risk 16% Index, Helios Turnkey 10 Index, Helios Turnkey 30 Index, Helios Turnkey 50 Index, Helios Turnkey 70 Index, Helios Turnkey 90 Index, Helios Fixed Income Index, and Helios Strategic Income Index (collectively the "Helios Indices") is the property of Helios Quantitative Research LLC, which has contracted with S&P Opco, LLC (a subsidiary of S&P Dow Jones Indices LLC) to calculate and maintain the Helios Indices. The Helios Indices are not sponsored by S&P Dow Jones Indices or its affiliates or its third-party licensors (collectively, "S&P Down Jones Indices"). S&P Dow Jones Indices will not be liable for any errors or omissions in calculating the Helios Indices. "Calculated by S&P Down Jones Indices." Calculated mark of S&P Dow Jones Indices and have been licensed for use by Helios Quantitative Research LLC. S&P® is a registered trademark of Standard & Poor's Financial Services LLC ("SPFS"), and Dow Jones® is a registered trademark of Dow Jones Trademark Holdings LLC ("Dow Jones").

© 2022 Helios Quantitative Research LLC. All rights reserved.