

Trade Rationale

NOVEMBER 2022

Trend Level Element

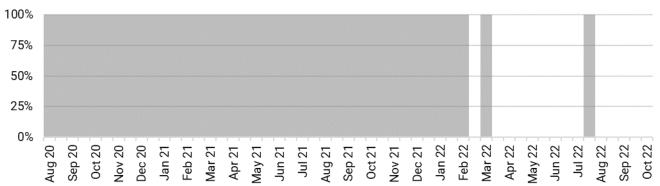


TRADE RATIONALE

Trend maintained a negative view of equities. Despite a rebound in the S&P 500 over the latter half of October, it was not enough of a rebound to reverse the negative trends of the prior months.







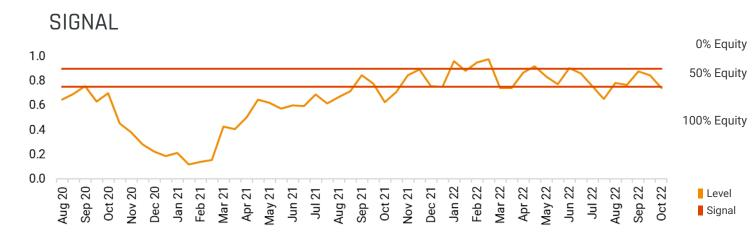
Volatility Level Element



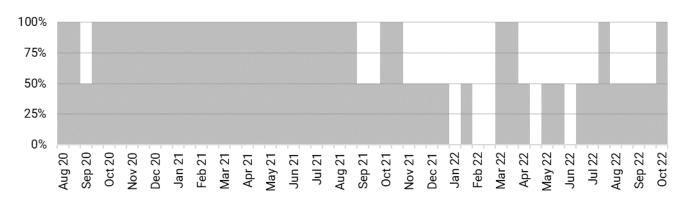
TRADE RATIONALE

Volatility moved to a positive view of equities. October was one of the strongest performing stock markets in decades. Forward risk, as measured by credit spreads and implied equity volatility, fell slightly over the month. The forward risk is above average but not at a level where the element is seeking defense.





HISTORICAL EXPOSURE



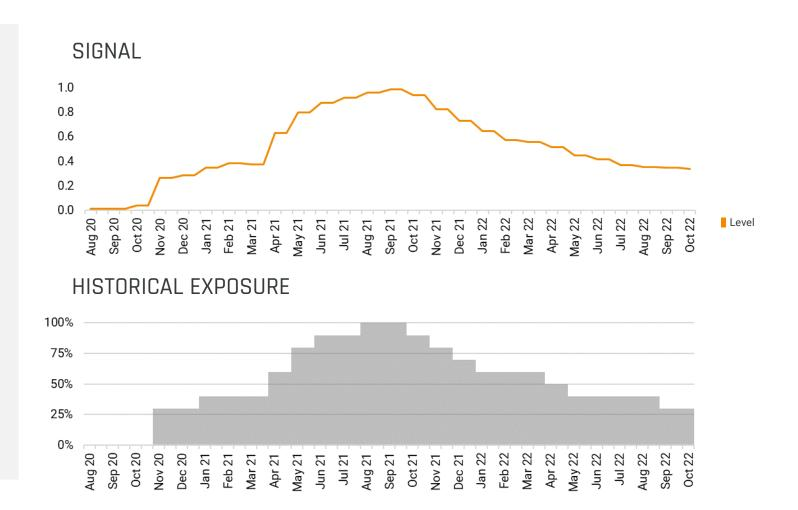
Economic Level Element



TRADE RATIONALE

The Economic view remains unchanged in October. The overall economic picture remains mixed, with the overall score remaining slightly negative. While GDP has shown positive signs and was helped by strong labor markets, sentiment continues to remain poor. Forward-looking recessionary risks continue to hinge on unemployment and slowing consumer spending activity.





Model Changes



Revo Turnkey

No changes.

Revo Blend

Increased Equity holdings 5% in Aggressive thru Moderate Conservative models mostly in Large Cap Value and Blend with lesser amounts in Mid and Small Cap Blend. Reduced fixed income holdings an equivalent amount. No changes to Conservative Model.



Definitions & Disclosures

METHODS, DEFINITIONS, AND MORE

Definitions & Disclosures

Investment Advisory Services offered through Revo Financial, LLC. Revo Financial, LLC is a state Registered Investment Advisor.

This commentary is produced by Helios Quantitative Research LLC ("Helios") and is for informational purposes only. Helios Quantitative Research LLC ("Helios") is associated with, and under the supervision of, Clear Creek Financial Management, LLC ("Clear Creek"), a Registered Investment Advisor. Helios provides research services to financial advisors who have executed a written agreement with Clear Creek or its representatives. The research, analysis, and views reflected in this commentary are subject to change at any time without notice.

Nothing in this commentary constitutes investment advice, performance data, or any recommendation of a particular security, portfolio of securities, or investment strategy as suitable for any specific person and is intended for use only by a third-party financial advisor, with other information, as an input in the development of investment advice for its own clients. Financial advisors are responsible for providing customized investment advice for each of their clients based on their unique risk tolerance and financial circumstances. Helios is not responsible for determining whether this commentary is applicable or suitable for financial advisor's clients or for providing customized recommendations for any of financial advisor's clients. Such financial advisors are responsible for making their own independent judgment as to how to use this information. Financial advisors must determine whether or not the securities are appropriate for their clients as Clear Creek and its representatives do not consider investor suitability when determining investment opinions. Only an investor and their financial advisor know enough about their circumstances to make an investment decision. Neither Clear Creek nor its representatives have investment discretion over or place trade orders for any portfolios or accounts derived from this information. Any mention of a particular security and related performance data is not a recommendation to buy or sell that security. There is no guarantee that any security illustrated will be successful or achieve any particular level of results.

Any presentation of back-tested performance are hypothetical, were compiled after the end of the period advertised, and do not represent decisions made by Helios during the period described. Advisory services are only offered to clients or prospective clients where Clear Creek and its representatives are properly licensed or exempt from licensure.

Past performance is no guarantee of future returns. Investing involves risk and possible loss of principal capital.

Helios Adaptive Index, Helios Alpha Index, Helios Equity Index, Helios Dynamic Risk 5% Index, Helios Dynamic Risk 7% Index, Helios Dynamic Risk 10% Index, Helios Turnkey 30 Index, Helios Turnkey 50 Index, Helios Turnkey 70 Index, Helios Turnkey 90 Index, Helios Fixed Income Index, and Helios Strategic Income Index (collectively the "Helios Indices") is the property of Helios Quantitative Research LLC, which has contracted with S&P Opco, LLC (a subsidiary of S&P Dow Jones Indices LLC) to calculate and maintain the Helios Indices. The Helios Indices are not sponsored by S&P Dow Jones Indices or its affiliates or its third-party licensors (collectively, "S&P Down Jones Indices"). S&P Dow Jones Indices will not be liable for any errors or omissions in calculating the Helios Indices. "Calculated by S&P Down Jones Indices" and the related stylized mark(s) are service marks of S&P Dow Jones Indices and have been licensed for use by Helios Quantitative Research LLC. S&P® is a registered trademark of Standard & Poor's Financial Services LLC ("SPFS"), and Dow Jones® is a registered trademark of Dow Jones Trademark Holdings LLC ("Dow Jones").

© 2022 Helios Quantitative Research LLC. All rights reserved.